NPR-4SNB

4" Pearl LED Square Bullnose Retrofit

Source: 12W LED 1250lm

Type Project Catalog No. Notes

PRODUCT DESCRIPTION

Pearl LED Retrofit series is cULus classified for use in existing IC or Non-IC housings manufactured by Nora and others. The 4" retrofit luminaires deliver over 1250 lumens with filleted aperture which allows for minimal aperture brightness while still producing the nadir footcandles.

FEATURES

- · Comfort Dim (warm dimming) is available in 950lm only
- · 2700K, 3000K, 3500K, 4000K @ 90+ CRI
- Field changeable optics included (Spot, Narrow Flood and Flood - installed)
- · Integral dimmable driver
- Includes medium base socket adapter for easy retrofitting in 4" recessed housings
- 5-year limited warranty
- · ENERGY STAR certified
- cULus classified for wet locations

SPECIFICATION

Construction: Trims are constructed of heat dissipating, die-cast aluminum. The aluminum die-cast LED heat sink is threaded to fit the trim and transfer heat.

Mounting: Luminaire includes friction blades to mount securely to housing.

OPTICS

Three field changeable optics (spot, narrow flood and flood) are included with each LED module. Premium 22° and 26° TIR optics are also available.

ELECTRICAL

Input Voltage: 120V

Lumens / Wattage: 1250lm / 12W (950lm w/ Comfort Dim) **Color Temperature:** 2700K, 3000K, 3500K, 4000K

Color Rendering Index: 90+CRI

Beam Spread: 28° Spot, 39° Narrow Flood, 65° Flood

Operating Temperature: 0°C to 25°C **Lifetime:** 50,000 hours @ L70

Comfort Dim: Comfort Dim color tunes the temperature from a bright 3100K, to a romantic and comfortable 2000K on a gradual, even curve. Available in 950Im only.

Dimming: Triac (leading edge) or ELV (trailing edge)

<u>Click Here</u> or check complete dimmer list at

www.NoraLighting.com in the "Compatibility" page under

"Resources" tab

COMPATIBLE HOUSINGS

Pearl retrofits are compatible with most 4" IC and Non-IC housings by Nora and others.

Fire Box

NFJB-R4* ICAT Junction Box
NFBIC-4LMRATA* ICAT Dedicated LED
NFBIC-4INCATA ICAT Line Voltage

New Construction

NSIC-4LMRAT* Max. Adjustability ICAT Dedicated LED
NHIC-4LMRAT* ICAT Dedicated LED
NHIC-4LMRAT/277* ICAT Dedicated LED, 277V

(includes step-down transformer)

NSIC-4010AT ICAT Line Voltage

NS-4010AT AT Line Voltage

NHIC-4624AT ICAT GU24

Remodel

NHRIC-4LMRAT* ICAT Dedicated LED
NSRIC-4040AT ICAT Line Voltage
NSR-4040AT AT Line Voltage

* Nora Dedicated LED housings are cULus listed for use only with Nora LED Retrofits.

Retrofit: Pearl retrofit series includes medium base screw-socket adapter (NRA-211SM) for retrofitting into existing medium base downlight housings. GU24 socket adapter is available for use with GU24 housings, must specify NRA-212SM.

Accessories: Luminaires can accommodate (1) hex louver and (1) translucent deco collar or opaque snoot, no accessory holder is required, see accessories page.

LABELS AND LISTINGS

- · cULus classified for Wet Locations
- ENERGY STAR certified
- · RoHS compliant
- · 5-Year Limited Warranty
- Certified to the high efficacy requirements of California Title 24 JA8-2022











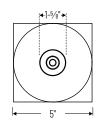




Performance Data			
Part Number	Lumens	CCT	Optic
NPR-4SNB30XWW	1248lm	3000K	Spot
NPR-4SNB30XWW	1258lm	3000K	Narrow
NPR-4SNB30XWW	1246lm	3000K	Flood

Delivered lumens will vary depending on CCT, optic and finish

PRODUCT IMAGES & DIMENSIONS





NPR-4SNB Square Bullnose

Non-Adjustable





ΒZ

Brnnze



MPW Matte Powder White

NN Natural Metal



WW White

4" Pearl LED Square Bullnose Retrofit

Trim Type	Color Temperature	Finish
NPR-4SNB = Square Bullnose	27X = 2700K	BB = Black
	30X = 3000K	BZ = Bronze
	35X = 3500K	MPW = Matte Powder White
	40X = 4000K	NN = Natural Metal
	CDX = Comfort Dim	WW = White

 $\textbf{Example: NPR-4SNB27XWW} = 4 \text{" Pearl LED Square Bullnose Retrofit, 2700K, White finish and the second of the$



Pearl LED Retrofit Accessories

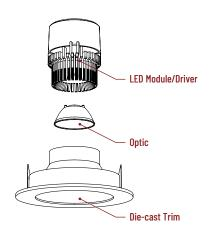
4" Pearl LED Square Bullnose Retrofit

Type
Project
Catalog No.
Notes

FIELD CHANGEABLE OPTICS

Pearl luminaires include spot, narrow flood and flood optics. Optics can be changed in the field by removing LED module from die-cast trim. Replacement optics include an optional frosted lens.

Note: Premium TIR optics are not compatible with Comfort Dim LED modules.





Frosted Optics

NIO-REFL38FR 60° Optic NIO-REFL60FR 73° Optic

Replaces optics that are included with each LED module.



Premium TIR Optics

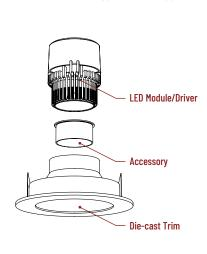
NIO-REFLTIR15 22° Optic NIO-REFLTIR25 26° Optic

Premium TIR (total internal reflection) optics create optimal spot and narrow flood beam spread.

Not compatible with Comfort Dim (CDX) LED module

ACCESSORIES

Pearl accessories can be added at any point in the design process. Accessories easily install between LED module and die-cast trim. Luminaire will accommodate (1) hex louver and (1) collar accessory, no accessory holder required.





Translucent Decorative Collar

 NIO-AS14(color)
 %" length

 NIO-AS19(color)
 %" length

 NIO-AS26(color)
 1" length

 Color:
 1" length

AM (amber), BLU (blue), FR (frosted), R (red)

Translucent collars color the aperture with the specified color while producing white general light. Collars are available in different lengths. Use to add interest, create a theme, match a theme or define a space.



Opaque Collar Snoot

 NIO-AS14(color)
 %" length

 NIO-AS19(color)
 %" length

 NIO-AS26(color)
 1" length

 Color:
 1" length

MPW (matte powder white), WH (white)

Opaque snoot greatly reduces aperture brightness while preserving light output.



Hex Cell Louver

NIO-HC Black

Hex cell louver subtly reduces aperture brightness by reducing light output by about 20%.

PHOTOMETRICS

4" Pearl LED Square Bullnose Retrofit

Type

Project

Catalog No.


Notes

Test Information

Test Number: NTR1530 Part Number: NPR-4SNB30XXWW Beam Spread: 28° Spot

Lumens: 1248lm Wattage: 11.65W Efficacy: 107lpw

CCT / CRI: 3000K / 90 CRI Spacing Criteria (0°-180°): 0.48 Spacing Criteria (90°-270°): 0.48



Illuminance at a Distance

Distance from Luminaire	FC at Nadir	Beam Diameter
4'	168fc	2'
6'	74.7fc	3'
8'	42fc	4'
10'	26.9fc	5'
12'	18.7fc	6'

Zonal Lumen Summary

Zone	Lumens	% Luminaire
0-30	821	65.8
0-40	1085	86.9
0-60	1228	98.4
0-90	1245	99.8
90-180	3	0.2
0-180	1248	100
*		

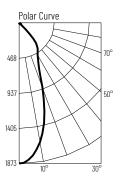
Candela	able
Vertical Angles	Candela
0	2691
5	2484
15	1216
25	562
35	423
45	155

Test Information

Test Number: NTR1531 Part Number: NPR-4SNB30XXWW Beam Spread: 39° Narrow Flood Lumens: 1258lm

Wattage: 11.68W Efficacy: 108lpw CCT / CRI: 3000K / 90 CRI

Spacing Criteria (0°-180°): 0.66 Spacing Criteria (90°-270°): 0.66



Illuminance at a Distance

Distance from Luminaire	FC at Nadir	Beam Diameter
4'	117fc	2'-10"
6'	52fc	4'-4"
8'	29.3fc	5'-8"
10'	18.7fc	7'-1"
12'	13fc	8'-6"

Zonal Lumen Summary

Zone	Lumens	% Luminaire
0-30	817	65
0-40	1085	86.3
0-60	1235	98.2
0-90	1255	99.8
90-180	3	0.2
0-180	1258	100

Candela Table


Candela
1873
1800
1302
622
432
161

Test Information

Test Number: NTR1532 Part Number: NPR-4SNB30XXWW Beam Spread: 65° Flood Lumens: 1246lm

Wattage: 11.67W Efficacy: 107lpw CCT / CRI: 3000K / 90 CRI

Spacing Criteria (0°-180°): 0.9 Spacing Criteria (90°-270°): 0.92



Illuminance at a Distance

Distance from Luminaire	FC at Nadir	Beam Diameter
4'	71.8fc	5'-1"
6'	31.9fc	7'-8"
8'	17.9fc	10'-2"
10'	11.5fc	12'-10"
12'	8fc	15'-4"

Zonal Lumen Summary

Zone	Lumens	% Luminaire
0-30	720	57.7
0-40	1018	81.7
0-60	1221	98
0-90	1243	99.8
90-180	3	0.2
0-180	1246	100

Candela Table

Vertical Angles	Candela
0	1149
5	1128
15	983
25	736
35	529
45	179

Lumen Output Multipliers

Color Temperature: 2700K (0.97), 3000K (1.00), 3500K (1.05), 4000K (1.09)